

CoDeSys V3 (Ethernet)

Supported series: LTI MOTION MO CM-3, MO CM-6, CoDeSys V3

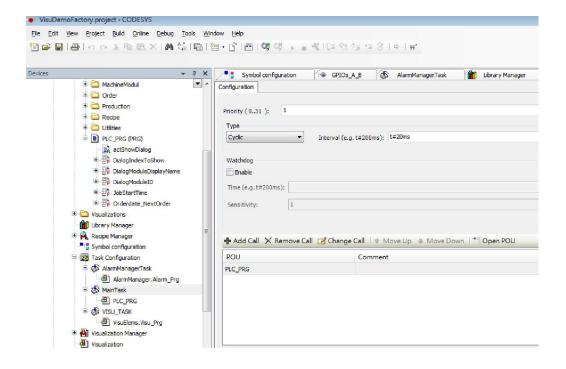
Website: http://www.lti-motion.com/

HMI Setting:

Parameters	Recommended	Options	Notes
PLC type	CoDeSys V3 (Eth	nernet)	
PLC I/F	Ethernet		
Port no.	1740		
Source port	1742		
Protocol	V3 UDP/IP	UDP/IP ; TCP/IP	

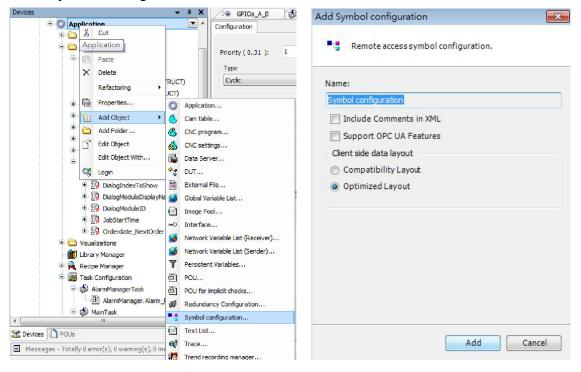
How to Import Tags:

1. Under "MainTask" set POU PLC_PRG.



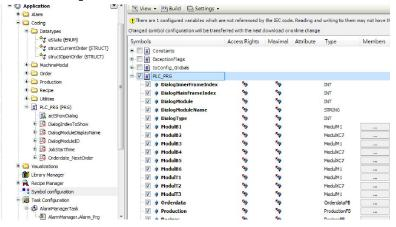


2. Add "Symbol configuration" into Devices list.



3. Select PLC_RPG and its tag information is shown, build the project.





4. A *.xml file is generated in the directory of the project.

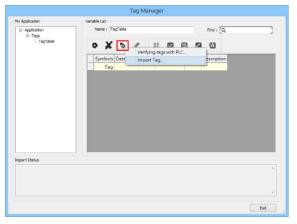
VisuDemoFactory.Device.Application.77b33013-b5cd-4	2016/4/29 11:36	BOOTINFO 檔案	43,347 KB
VisuDemoFactory.Device.Application.77b33013-b5cd-4	2016/4/29 11:36	BOOTINFO_GUL	1 KB
VisuDemoFactory.Device.Application.77b33013-b5cd-4	2016/4/29 11:36	COMPILEINFO 檔	43,347 KB
VisuDemoFactory.Device.Application.xml	2016/4/29 11:36	XML Document	29 KB
VisuDemoFactory.project	2016/4/29 19:26	CODESYS project	1,362 KB
☐ VisuDemoFactory.project.~u	2016/5/4 11:17	~U 檔案	1 KB
VisuDemoFactory-admin-Weintek-RD-APP1.opt	2016/4/29 19:26	OPT 檔案	81 KB
VisuDemoFactory-AllUsers.opt	2016/4/29 19:26	OPT 檔案	1 KB



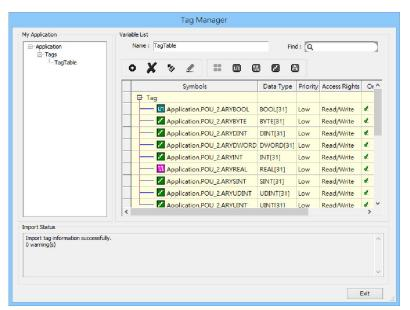
5. In System Parameter Settings click [New] to add CoDeSys V3 (Ethernet) driver into the device list and then click [Tag Manager].



6. In Tag Manager click **Get tag** -> **Import Tag**, and then select the tag file (.xml) generated by the PLC software.



7. When the tags are imported successfully, click [Exit] to leave.





Support Device Type:

Data type	EasyBuilder data format	Memo
Bool	bit	
Byte	16-bit BCD, Hex, Binary, Unsigned	8-bit
SInt	16-bit BCD, Hex, Binary, Signed	8-bit
USInt	16-bit BCD, Hex, Binary, Unsigned	8-bit
Word	16-bit BCD, Hex, Binary, Unsigned	16-bit
Int	16-bit BCD, Hex, Binary, Signed	16-bit
UInt	16-bit BCD, Hex, Binary, Unsigned	16-bit
DWord	32-bit BCD, Hex, Binary, Unsigned	32-bit
DInt	32-bit BCD, Hex, Binary, Signed	32-bit
Real	32-bit Float	32-bit
UDInt	32-bit BCD, Hex, Binary, Unsigned	32-bit
String	Word array for ASCII input and display	Length=word

Wiring Diagram:

Diagram 1

Ethernet cable:

